CORDUSIO RMBS SECURITISATION S.r.I. - SERIES 2007

INVESTOR REPORT

Securitisation of a portfolio of performing mortgage Unicredit Banca S.p.A.

Euro	703,500,000	Class A1	Mortgage
Euro	2,227,600,000	Class A2	Mortgage
Euro	738,600,000	Class A3	Mortgage
Euro	71,100,000	Class B	Mortgage
Euro	43,800,000	Class C	Mortgage
Euro	102,000,000	Class D	Mortgage
Euro	19,500,000	Class E	Mortgage
Euro	2,002,838	Class F	Mortgage

Investor Report Date
Quarterly Collection Period
Interest Period
Interest Payment Date

Mortgage Backed Floating Rate Notes due December 2040 Mortgage Backed Floating Rate Notes due December 2040

07/01/2014 01/09/2013 30/09/2013

31/12/2013

30/11/2013 31/12/2013 This Investor Report (the "Report") has been prepared by UniCredit Bank AG, London Branch ("UCB"), a member of the UniCredit Group, in its role as Calculation/Computation Agent and is based, inter alia, on the Servicer Reports prepared by the Servicer as well as data provided to UCB by other third parties. Although such information has been obtained from sources believed to be reliable, neither UCB, nor its subsidiaries or affiliates, or any of their respective directors, managers, officers or employees makes any representation as to their fairness, accuracy, completeness or reliability or shall have any responsibility or liability for any loss or damage howsoever arising from or otherwise in connection with the use of this Report.

This Report is not for retail customers (as defined by the European Markets in Financial Instruments Directive) and persons into whose possession or attention this document comes must inform themselves about, and strictly observe, any such restrictions. This Report is provided for information purposes only and does not constitute or form part of, nor may be construed so as to constitute or form part of, an offer, or the solicitation of any offer, to buy, sell or subscribe for any securities mentioned herein, nor is it intended to provide an evaluation of the risk related to an investment in such securities or for use by any person in making investment decisions. By accepting this Report, you agree to be bound by the foregoing restrictions. The information provided in the Report can not substitute the obtaining of independent financial advice.

UniCredit Bank AG London Branch, Moor House, 120 London Wall, London, EC2Y 5ET, is regulated by Bundesanstalt für Finanzdienstleistungsaufsicht (BaFin) and subject to limited regulation by the Financial Conduct Authority and Prudential Regulation Authority. Further details regarding our regulatory status are available on request.

If this Report has been sent to you in electronic form, you are reminded that documents transmitted via this medium may be altered or changed during the process of electronic transmission and consequently none of UCB, its subsidiaries or affiliates or any of the directors, officers or employees thereof, accepts any liability or responsibility whatsoever in respect of any difference between the documents distributed to you in electronic format and the hard copy version available to you on request from UCB."

CORDUSIO RMBS SECURITISATION S.r.I. - SERIES 2007 - DESCRIPTION OF THE NOTES

Issuer: Cordusio RMBS Securitisation S.r.l.

Issue Date: 24/05/2007

Sole Arranger: UniCredit Bank AG, London Branch (formerly known as Bayerische Hypo und Vereinsbank AG, London Branch)

Joint Lead Managers: UniCredit Bank AG, Lehman Brothers International (Europe), Société Générale CIB

Series		Class A1	Class A2	Class A3	Class B	Class C	Class D	Class E	Class F
Amount issue	d	703,500,000.00	2,227,600,000.00	738,600,000.00	71,100,000.00	43,800,000.00	102,000,000.00	19,500,000.00	2,002,838.00
Currency		Eur							
Final Maturity	Date	Dec-40							
Listing		Irish Stock Exchange							
ISIN Code		IT0004231210	IT0004231236	IT0004231244	IT0004231285	IT0004231293	IT0004231301	IT0004231319	IT0004231327
Common Code	e	030287347	030287282	030287266	030303806	030303911	030295188	030304748	
Clearing Syste	em	Clearstream Euroclear							
Indexation		Euribor 3 M							
Spread at Issu	iance	6	13	18	23	36	70	250	300
	Fitch	AAA	AAA	AAA	AA	А	BBB	BB	Unrated
Rating at the Issue Date	Moodys	Aaa	Aaa	Aaa	Aa1	A1	Baa2	Ba2	Unrated
	Standard & Poor's	AAA	AAA	AAA	AA	Α	BBB	BB	Unrated

Originator / Servicer: UniCredit S.p.A. (formerly known as UniCredit Banca S.p.A.)

Interest Day Count: Actual/360

Corporate Servicer: UniCredit Credit Management Bank S.p.A. (formerly known as UniCredit Gestione Crediti Società per Azioni)

Computation Agent: UniCredit Bank AG, London Branch (formerly known as Bayerische Hypo und Vereinsbank AG, London Branch)

Account Bank: UniCredit S.p.A (formerly known as UniCredit Family Financing Bank S.p.A.; UniCredit Consumer Financing Bank S.p.A; UniCredit Banca per la Casa S.p.A; Banca per la Casa S.p.A.)

Principal Paying Agent: BNP Paribas Securities Services S.A., Milan Branch

Representative of Noteholders: Securitisation Services S.p.A.

Swap Counterparty: UniCredit S.p.A. (formerly known as UniCredito Italiano S.p.A.)

CORDUSIO RMBS SECURITISATION S.r.I. - SERIES 2007 - CLASS A1 NOTES (ISIN IT0004231210)

Interest Start (included)	Period End (excluded)	Interest Payment Date	Coupon	Amount Accrued Days	Interest Due	Befo Unpaid Interest	re Payments Outstanding Principal	Payr Interest	nents Principal	Afte Unpaid Interest	er Payments Outstanding Principal
24/05/2007	28/09/2007	28/09/2007	4.193%	127				10,405,656.10	-		703,500,000.00
28/09/2007	31/12/2007	31/12/2007	4.786%	94	10,405,656.10 8,791,483.17	-	703,500,000.00 703,500,000.00	8,791,483.17	-	-	703,500,000.00
31/12/2007	31/03/2008	31/03/2008	4.825%	91	8,580,257.29	-	703,500,000.00	8,580,257.29	-	-	703,500,000.00
31/03/2008	30/06/2008	30/06/2008	4.788%	91	8,514,460.50	-	703,500,000.00	8,514,460.50	-	-	703,500,000.00
30/06/2008	30/09/2008	30/09/2008	5.015%	92	9,016,134.16	-	703,500,000.00	9,016,134.16	-	-	703,500,000.00
30/09/2008	31/12/2008	31/12/2008	5.202%	92	9,352,329.00	-	703,500,000.00	9,352,329.00	703,500,000.00	-	-
31/12/2008	31/03/2009	31/03/2009	3.033%	90	-	-	-	-	-	-	-
31/03/2009	30/06/2009	30/06/2009	1.591%	91	-	-	-	-	-	-	-
30/06/2009	30/09/2009	30/09/2009	1.180%	92	-	-	-	-	-	-	-
30/09/2009	31/12/2009	31/12/2009	0.799%	92	-	-	-	-	-	-	-
31/12/2009	31/03/2010	31/03/2010	0.767%	90	-	-	-	-	-	-	-
31/03/2010	30/06/2010	30/06/2010	0.695%	91	-	-	-	-	-	-	-
30/06/2010	30/09/2010	30/09/2010	0.814%	92	-	-	-	-	-	-	-
30/09/2010	31/12/2010	31/12/2010	0.940%	92	-	-	-	-	-	-	-
31/12/2010	31/03/2011	31/03/2011	1.073%	90	-	-	-	-	-	-	-
31/03/2011	30/06/2011	30/06/2011	1.279%	91	-	-	-	-	-	-	-
30/06/2011	30/09/2011	30/09/2011	1.591%	92	-	-	-	-	-	-	-
30/09/2011	30/12/2011	30/12/2011	1.604%	91	-	-	-	-	-	-	-
30/12/2011	30/03/2012	30/03/2012	1.447%	91	-	-	-	-	-	-	-
30/03/2012	29/06/2012	29/06/2012	0.847%	91 91				-	-	-	
29/06/2012 28/09/2012	28/09/2012 31/12/2012	28/09/2012 31/12/2012	0.712% 0.282%	94	-	-	-	-	-	-	-
31/12/2012	28/03/2013	28/03/2013	0.245%	87	-	-	-	-	-	-	
28/03/2013	28/06/2013	28/06/2013	0.273%	92	-	-	-	-	-	-	
28/06/2013	30/09/2013	30/09/2013	0.282%	94	-	-	-	-	-	-	-
30/09/2013	31/12/2013	31/12/2013	0.281%	92	-	-		-	-	-	-
00/03/2010	01/12/2010	01/12/2010	0.20170	52							
		\vdash									
		\vdash									
		\vdash									
		\vdash									

CORDUSIO RMBS SECURITISATION S.r.l. - SERIES 2007 - CLASS A2 NOTES (ISIN IT 0004231236)

	Period End (excluded)	Interest Payment Date	Coupon	Amount Accrued Days	Interest Due	Befo Unpaid Interest	re Payments Outstanding Principal	Paym Interest	nents Principal	Afte Unpaid Interest	er Payments Outstanding Principal
	· · · · · ·						· ·			Oripaid interest	
24/05/2007 28/09/2007	28/09/2007 31/12/2007	28/09/2007 31/12/2007	4.263% 4.856%	127 94	33,499,119.07 28,244,977.96	-	2,227,600,000.00 2,227,600,000.00	33,499,119.07 28,244,977.96	-	-	2,227,600,000.00 2,227,600,000.00
31/12/2007	31/03/2008	31/03/2008	4.895%	91	27,563,146.72	-	2,227,600,000.00	27.563.146.72	-	-	2,227,600,000.00
31/03/2008	30/06/2008	30/06/2008	4.858%	91	27,354,804.24	-	2,227,600,000.00	27,354,804.24		-	2,227,600,000.00
30/06/2008	30/09/2008	30/09/2008	5.085%	92	28,947,662.00	-	2,227,600,000.00	28,947,662.00		-	2,227,600,000.00
30/09/2008	31/12/2008	31/12/2008	5.272%	92	30,012,207.28	-	2,227,600,000.00	30,012,207.28	143,587,754.60	-	2,084,012,245.40
31/12/2008	31/03/2009	31/03/2009	3.103%	90	16,166,724.99		2,084,012,245.40	16,166,724.99	109.429.958.96		1.974.582.286.44
31/03/2009	30/06/2009	30/06/2009	1.661%	91	8,290,557.97	-	1,974,582,286.44	8,290,557.97	111,382,673.12	-	1,863,199,613.32
30/06/2009	30/09/2009	30/09/2009	1.250%	92	5,951,887.65	-	1,863,199,613.32	5,951,887.65	93,873,291.60	-	1,769,326,321.72
30/09/2009	31/12/2009	31/12/2009	0.869%	92	3,929,280.57	-	1,769,326,321.72	3,929,280.57	94,617,532.76		1,674,708,788.96
31/12/2009	31/03/2010	31/03/2010	0.837%	90	3,504,328,14	-	1.674.708.788.96	3,504,328.14	82.565.771.24	-	1,592,143,017.72
31/03/2010	30/06/2010	30/06/2010	0.765%	91	3,078,806.56		1,592,143,017.72	3,078,806.56	88,693,898.84		1,503,449,118.88
30/06/2010	30/09/2010	30/09/2010	0.884%	92	3,396,458.60	-	1.503.449.118.88	3,396,458.60	82.361.723.08		1,421,087,395.80
30/09/2010	31/12/2010	31/12/2010	1.010%	92	3,667,984.46	-	1,421,087,395.80	3,667,984.46	77,846,600.64		1,343,240,795.16
31/12/2010	31/03/2011	31/03/2011	1.143%	90	3,838,310.57	-	1,343,240,795.16	3,838,310.57	83,745,508.20	-	1,259,495,286.96
31/03/2011	30/06/2011	30/06/2011	1.349%	91	4,294,843.94	-	1,259,495,286.96	4,294,843,94	79,269,146.00		1,180,226,140.96
30/06/2011	30/09/2011	30/09/2011	1.661%	92	5,009,797.69	-	1,180,226,140.96	5,009,797.69	62,154,717.96	-	1,118,071,423.00
30/09/2011	30/12/2011	30/12/2011	1.674%	91	4,731,119.22	-	1,118,071,423.00	4,731,119.22	63,495,955.92	-	1,054,575,467.08
30/12/2011	30/03/2012	30/03/2012	1.517%	91	4,043,916.09	-	1,054,575,467.08	4,043,916.09	59,229,210,88	-	995,346,256,20
30/03/2012	29/06/2012	29/06/2012	0.917%	91	2,307,184.97	-	995,346,256.20	2,307,184.97	53,358,148.32	-	941,988,107.88
29/06/2012	28/09/2012	28/09/2012	0.782%	91	1,862,048.82	-	941,988,107.88	1,862,048.82	48,504,207.92	-	893,483,899.96
28/09/2012	31/12/2012	31/12/2012	0.352%	94	821,210.98	-	893,483,899.96	821,210.98	47,975,821.20	-	845,508,078.76
31/12/2012	28/03/2013	28/03/2013	0.315%	87	643,643.02	-	845,508,078.76	643,643.02	49,967,518.36	-	795,540,560.40
28/03/2013	28/06/2013	28/06/2013	0.343%	92	697,335.49	-	795,540,560.40	697,335.49	47,786,475.20	-	747,754,085.20
28/06/2013	30/09/2013	30/09/2013	0.352%	94	687,269.08	-	747,754,085.20	687,269.08	44,421,908.16	-	703,332,177.04
30/09/2013	31/12/2013	31/12/2013	0.351%	92	630,888.96	-	703,332,177.04	630,888.96	45,479,349.88	-	657,852,827.16
		\vdash									
		\vdash									

CORDUSIO RMBS SECURITISATION S.r.I. - SERIES 2007 - CLASS A3 NOTES (ISIN IT 0004231244)

Interest	t Period	Interest		Amount Accrued		Befo	re Payments	Payments		Afte	r Payments
	End (excluded)	Payment Date	Coupon	Days	Interest Due	Unpaid Interest	Outstanding Principal	Interest	Principal	Unpaid Interest	Outstanding Principal
24/05/2007	28/09/2007	28/09/2007	4.313%	127	11,237,503.56		738,600,000.00	11,237,503.56	-		738,600,000.00
28/09/2007	31/12/2007	31/12/2007	4.906%	94	9,461,548.07	-	738,600,000.00	9,461,548.07	-	_	738,600,000.00
31/12/2007	31/03/2008	31/03/2008	4.945%	91	9,232,397.42	-	738,600,000.00	9,232,397.42	-	-	738,600,000.00
31/03/2008	30/06/2008	30/06/2008	4.908%	91	9,163,317.80	-	738,600,000.00	9,163,317.80	-	-	738,600,000.00
30/06/2008	30/09/2008	30/09/2008	5.135%	92	9,692,483.66	-	738,600,000.00	9,692,483.66	-	-	738,600,000.00
30/09/2008	31/12/2008	31/12/2008	5.322%	92	10,045,452.40	-	738,600,000.00	10,045,452.40	-	-	738,600,000.00
31/12/2008	31/03/2009	31/03/2009	3.153%	90	5,822,014.50	-	738,600,000.00	5,822,014.50	-	-	738,600,000.00
31/03/2009	30/06/2009	30/06/2009	1.711%	91	3,194,465.51	-	738,600,000.00	3,194,465.51	-	-	738,600,000.00
30/06/2009	30/09/2009	30/09/2009	1.300%	92	2,453,793.33	-	738,600,000.00	2,453,793.33	-	-	738,600,000.00
30/09/2009	31/12/2009	31/12/2009	0.919%	92	1,734,643.13	-	738,600,000.00	1,734,643.13	-	-	738,600,000.00
31/12/2009	31/03/2010	31/03/2010	0.887%	90	1,637,845.50	-	738,600,000.00	1,637,845.50	-	-	738,600,000.00
31/03/2010	30/06/2010	30/06/2010	0.815%	91	1,521,618.58	-	738,600,000.00	1,521,618.58	-	-	738,600,000.00
30/06/2010		30/09/2010	0.934%	92	1,762,956.13	-	738,600,000.00	1,762,956.13	-	-	738,600,000.00
30/09/2010		31/12/2010	1.060%	92	2,000,785.33	-	738,600,000.00	2,000,785.33	-	-	738,600,000.00
31/12/2010	31/03/2011	31/03/2011	1.193%	90	2,202,874.50	-	738,600,000.00	2,202,874.50	-	-	738,600,000.00
31/03/2011	30/06/2011	30/06/2011	1.399%	91	2,611,956.31	-	738,600,000.00	2,611,956.31	-	-	738,600,000.00
30/06/2011	30/09/2011	30/09/2011	1.711%	92	3,229,569.53	-	738,600,000.00	3,229,569.53	-	-	738,600,000.00
30/09/2011	30/12/2011	30/12/2011	1.724%	91	3,218,736.73	-	738,600,000.00	3,218,736.73	-	-	738,600,000.00
30/12/2011	30/03/2012	30/03/2012	1.567%	91	2,925,615.11	-	738,600,000.00	2,925,615.11	-	-	738,600,000.00
30/03/2012	29/06/2012	29/06/2012	0.967%	91	1,805,405.11	-	738,600,000.00	1,805,405.11	-	-	738,600,000.00
29/06/2012	28/09/2012	28/09/2012	0.832%	91	1,553,357.86	-	738,600,000.00	1,553,357.86	-	-	738,600,000.00
28/09/2012		31/12/2012	0.402%	94	775,283.80	-	738,600,000.00	775,283.80	-	-	738,600,000.00
31/12/2012		28/03/2013	0.365%	87	651,506.75	-	738,600,000.00	651,506.75	-	-	738,600,000.00
28/03/2013	28/06/2013	28/06/2013	0.393%	92	741,800.60	-	738,600,000.00	741,800.60	-	-	738,600,000.00
28/06/2013		30/09/2013	0.402%	94	775,283.80	-	738,600,000.00	775,283.80	-	-	738,600,000.00
30/09/2013	31/12/2013	31/12/2013	0.401%	92	756,900.86	-	738,600,000.00	756,900.86	-	-	738,600,000.00

CORDUSIO RMBS SECURITISATION S.r.I. - SERIES 2007 - CLASS B NOTES (ISIN IT 0004231285)

Interes	t Period	Interest		Amount Accrued		Befo	re Payments	Paym	ents	Afte	r Payments
Start (included)	End (excluded)	Payment Date	Coupon	Days	Interest Due	Unpaid Interest	Outstanding Principal	Interest	Principal	Unpaid Interest	Outstanding Principal
24/05/2007	28/09/2007	28/09/2007	4.363%	127	1,094,299.31	-	71,100,000.00	1,094,299.31	-		71,100,000.00
28/09/2007	31/12/2007	31/12/2007	4.956%	94	920,081.40	-	71,100,000.00	920,081.40	-	_	71,100,000.00
31/12/2007	31/03/2008	31/03/2008	4.995%	91	897,726.38	-	71,100,000.00	897,726.38	-	-	71,100,000.00
31/03/2008	30/06/2008	30/06/2008	4.958%	91	891,076.55	-	71,100,000.00	891,076.55	-	-	71,100,000.00
30/06/2008	30/09/2008	30/09/2008	5.185%	92	942,114.50	-	71,100,000.00	942,114,50	-	-	71,100,000.00
30/09/2008	31/12/2008	31/12/2008	5.372%	92	976,092.40	-	71,100,000.00	976,092.40	-	-	71,100,000.00
31/12/2008	31/03/2009	31/03/2009	3.203%	90	569,333.25	-	71,100,000.00	569,333.25	-	-	71,100,000.00
31/03/2009	30/06/2009	30/06/2009	1.761%	91	316,495.72	-	71,100,000.00	316,495.72	-	-	71,100,000.00
30/06/2009	30/09/2009	30/09/2009	1.350%	92	245,295.00	-	71,100,000.00	245,295.00	-	-	71,100,000.00
30/09/2009	31/12/2009	31/12/2009	0.969%	92	176,067.30	-	71,100,000.00	176,067.30	-	-	71,100,000.00
31/12/2009		31/03/2010	0.937%	90	166,551.75	-	71,100,000.00	166,551.75	-	-	71,100,000.00
31/03/2010	30/06/2010	30/06/2010	0.865%	91	155,462.12	-	71,100,000.00	155,462.12	-	-	71,100,000.00
30/06/2010		30/09/2010	0.984%	92	178,792.80	-	71,100,000.00	178,792.80	-	-	71,100,000.00
30/09/2010		31/12/2010	1.110%	92	201,687.00	-	71,100,000.00	201,687.00	-	-	71,100,000.00
31/12/2010		31/03/2011	1.243%	90	220,943.25	-	71,100,000.00	220,943.25	-	-	71,100,000.00
31/03/2011	30/06/2011	30/06/2011	1.449%	91	260,421.52	-	71,100,000.00	260,421.52	-	-	71,100,000.00
30/06/2011	30/09/2011	30/09/2011	1.761%	92	319,973.70	-	71,100,000.00	319,973.70	-	-	71,100,000.00
30/09/2011	30/12/2011	30/12/2011	1.774%	91	318,832.15	-	71,100,000.00	318,832.15	-	-	71,100,000.00
30/12/2011	30/03/2012	30/03/2012	1.617%	91	290,615.32	-	71,100,000.00	290,615.32	-	-	71,100,000.00
30/03/2012	29/06/2012	29/06/2012	1.017%	91	182,780.32	-	71,100,000.00	182,780.32	-	-	71,100,000.00
29/06/2012		28/09/2012	0.882%	91	158,517.45	-	71,100,000.00	158,517.45	-	-	71,100,000.00
28/09/2012		31/12/2012	0.452%	94	83,913.80	-	71,100,000.00	83,913.80	-	-	71,100,000.00
31/12/2012		28/03/2013	0.415%	87	71,307.38	-	71,100,000.00	71,307.38	-	-	71,100,000.00
28/03/2013		28/06/2013	0.443%	92	80,493.10	-	71,100,000.00	80,493.10	-	-	71,100,000.00
28/06/2013		30/09/2013	0.452%	94	83,913.80	-	71,100,000.00	83,913.80	-	-	71,100,000.00
30/09/2013	31/12/2013	31/12/2013	0.451%	92	81,946.70	-	71,100,000.00	81,946.70	-	-	71,100,000.00

CORDUSIO RMBS SECURITISATION S.r.l. - SERIES 2007 - CLASS C NOTES (ISIN IT 0004231293)

Interest	Period End (excluded)	Interest Payment Date	Coupon	Amount Accrued Days	Interest Due	Befo Unpaid Interest	re Payments Outstanding Principal	Payme Interest	ents Principal	Afte Unpaid Interest	r Payments Outstanding Principal
							<u> </u>			Onpaid interest	
24/05/2007	28/09/2007	28/09/2007	4.493%	127	694,212.48	-	43,800,000.00	694,212.48	-	-	43,800,000.00
28/09/2007 31/12/2007	31/12/2007 31/03/2008	31/12/2007 31/03/2008	5.086% 5.125%	94 91	581,668.87 567,422.92	-	43,800,000.00 43,800,000,00	581,668.87 567.422.92		-	43,800,000.00 43,800,000.00
31/03/2008	30/06/2008	30/06/2008	5.088%	91	563,326.40	-	43,800,000.00	563,326.40		-	43,800,000.00
30/06/2008	30/09/2008	30/09/2008	5.315%	92	594,925.66	-	43,800,000.00	594,925.66		-	43,800,000.00
30/09/2008	31/12/2008	31/12/2008	5.502%	92	615,857.20	-	43,800,000.00	615,857.20		-	43,800,000.00
31/12/2008	31/03/2009	31/03/2009	3.333%	90	364,963.50		43,800,000.00	364,963.50		-	43.800,000.00
31/03/2009	30/06/2009	30/06/2009	1.891%	91	209,365.21		43,800,000.00	209,365.21	-	-	43,800,000.00
30/06/2009	30/09/2009	30/09/2009	1.480%	92	165,661.33	-	43,800,000.00	165,661.33	-		43,800,000.00
30/09/2009	31/12/2009	31/12/2009	1.099%	92	123,014.73	-	43,800,000.00	123,014.73		_	43,800,000.00
31/12/2009	31/03/2010	31/03/2010	1.067%	90	116,836.50	-	43.800,000.00	116,836,50	-	-	43,800,000.00
31/03/2010	30/06/2010	30/06/2010	0.995%	91	110,163.08	-	43,800,000.00	110,163.08	-	-	43,800,000.00
30/06/2010	30/09/2010	30/09/2010	1.114%	92	124,693.73	-	43,800,000.00	124,693.73	-	-	43,800,000.00
30/09/2010	31/12/2010	31/12/2010	1.240%	92	138,797.33	-	43,800,000.00	138,797.33	-	-	43,800,000.00
31/12/2010	31/03/2011	31/03/2011	1.373%	90	150,343.50	-	43,800,000.00	150,343.50	-	-	43,800,000.00
31/03/2011	30/06/2011	30/06/2011	1.579%	91	174,821.61	-	43,800,000.00	174,821.61	-	-	43,800,000.00
30/06/2011	30/09/2011	30/09/2011	1.891%	92	211,665.93	-	43,800,000.00	211,665.93	-	-	43,800,000.00
30/09/2011	30/12/2011	30/12/2011	1.904%	91	210,804.53	-	43,800,000.00	210,804.53	-	-	43,800,000.00
30/12/2011	30/03/2012	30/03/2012	1.747%	91	193,422.01	-	43,800,000.00	193,422.01	-	-	43,800,000.00
30/03/2012	29/06/2012	29/06/2012	1.147%	91	126,992.01	-	43,800,000.00	126,992.01	-	-	43,800,000.00
29/06/2012	28/09/2012	28/09/2012	1.012%	91	112,045.26	-	43,800,000.00	112,045.26	-	-	43,800,000.00
28/09/2012	31/12/2012	31/12/2012	0.582%	94	66,561.40	-	43,800,000.00	66,561.40	-	-	43,800,000.00
31/12/2012	28/03/2013	28/03/2013	0.545%	87	57,688.25	-	43,800,000.00	57,688.25	-	-	43,800,000.00
28/03/2013	28/06/2013	28/06/2013	0.573%	92	64,137.80	-	43,800,000.00	64,137.80	-	-	43,800,000.00
28/06/2013	30/09/2013	30/09/2013	0.582%	94	66,561.40	-	43,800,000.00	66,561.40	-	-	43,800,000.00
30/09/2013	31/12/2013	31/12/2013	0.581%	92	65,033.26	-	43,800,000.00	65,033.26	-	-	43,800,000.00
		\vdash									
		\vdash									
		\vdash									
		\vdash									
											
		\vdash									
											
											
											
											

CORDUSIO RMBS SECURITISATION S.r.I. - SERIES 2007 - CLASS D NOTES (ISIN IT 0004231301)

Interest Start (included)		Interest Payment Date	Coupon	Amount Accrued Days	Interest Due	Befo Unpaid Interest	re Payments Outstanding Principal	Payme Interest	ents Principal	Afte Unpaid Interest	r Payments Outstanding Principal
							· · ·			Oripaid interest	
24/05/2007 28/09/2007	28/09/2007 31/12/2007	28/09/2007 31/12/2007	4.833% 5.426%	127 94	1,739,002.53 1,445,124.67	-	102,000,000.00 102,000,000.00	1,739,002.53 1,445,124.67	-	-	102,000,000.00 102,000,000.00
31/12/2007	31/03/2008	31/03/2008	5.465%	91	1,445,124.67	-	102,000,000.00	1,445,124.67		-	102,000,000.00
31/03/2008	30/06/2008	30/06/2008	5.428%	91	1,399,519.33	-	102,000,000.00	1,399,519.33	-	-	102,000,000.00
30/06/2008	30/09/2008	30/09/2008	5.655%	92	1,474,070.00		102,000,000.00	1,474,070.00	-	-	102,000,000.00
30/09/2008	31/12/2008	31/12/2008	5.842%	92	1,522,814.66		102,000,000.00	1,522,814.66			102,000,000.00
31/12/2008	31/03/2009	31/03/2009	3.673%	90	936,615.00	-	102,000,000.00	936,615.00	-		102,000,000.00
31/03/2009	30/06/2009	30/06/2009	2.231%	91	575,226.16		102,000,000.00	575,226.16			102,000,000.00
30/06/2009	30/09/2009	30/09/2009	1.820%	92	474,413.33	-	102,000,000.00	474,413.33	-	-	102,000,000.00
30/09/2009	31/12/2009	31/12/2009	1.439%	92	375,099.33	-	102,000,000.00	375,099.33	-	-	102,000,000.00
31/12/2009	31/03/2010	31/03/2010	1.407%	90	358,785,00	-	102.000,000.00	358,785,00	-	-	102.000.000.00
31/03/2010	30/06/2010	30/06/2010	1.335%	91	344,207.50	-	102,000,000.00	344,207.50	-	-	102,000,000.00
30/06/2010	30/09/2010	30/09/2010	1.454%	92	379.009.33	-	102.000.000.00	379.009.33	-	-	102.000.000.00
30/09/2010	31/12/2010	31/12/2010	1.580%	92	411,853.33	-	102,000,000.00	411,853.33	-	-	102,000,000.00
31/12/2010	31/03/2011	31/03/2011	1.713%	90	436,815.00	-	102,000,000.00	436,815.00	-	-	102,000,000.00
31/03/2011	30/06/2011	30/06/2011	1.919%	91	494,782.16	-	102,000,000.00	494,782.16	-	-	102,000,000.00
30/06/2011	30/09/2011	30/09/2011	2.231%	92	581,547.33	-	102,000,000.00	581,547.33	-	-	102,000,000.00
30/09/2011	30/12/2011	30/12/2011	2.244%	91	578,578.00	-	102,000,000.00	578,578.00	-	-	102,000,000.00
30/12/2011	30/03/2012	30/03/2012	2.087%	91	538,098.16	-	102,000,000.00	538,098.16	-	-	102,000,000.00
30/03/2012	29/06/2012	29/06/2012	1.487%	91	383,398.16	-	102,000,000.00	383,398.16	-	-	102,000,000.00
29/06/2012	28/09/2012	28/09/2012	1.352%	91	348,590.66	-	102,000,000.00	348,590.66	-	-	102,000,000.00
28/09/2012	31/12/2012	31/12/2012	0.922%	94	245,559.33	-	102,000,000.00	245,559.33	-	-	102,000,000.00
31/12/2012	28/03/2013	28/03/2013	0.885%	87	218,152.50	-	102,000,000.00	218,152.50	-	-	102,000,000.00
28/03/2013	28/06/2013	28/06/2013	0.913%	92	237,988.66	-	102,000,000.00	237,988.66	-	-	102,000,000.00
28/06/2013	30/09/2013	30/09/2013	0.922%	94	245,559.33	-	102,000,000.00	245,559.33	-	-	102,000,000.00
30/09/2013	31/12/2013	31/12/2013	0.921%	92	240,074.00	-	102,000,000.00	240,074.00	-	-	102,000,000.00
		\vdash									

CORDUSIO RMBS SECURITISATION S.r.I. - SERIES 2007 - CLASS E NOTES (ISIN IT 0004231319)

Interest	Period	Interest		Amount Accrued		Befo	re Payments	Payments		After Payments	
Start (included)		Payment Date	Coupon	Days	Interest Due	Unpaid Interest	Outstanding Principal	Interest	Principal	Unpaid Interest	Outstanding Principal
24/05/2007	28/09/2007	28/09/2007	6.633%	127	456,281.37	-	19,500,000.00	456,281.37	-		19,500,000.00
28/09/2007	31/12/2007	31/12/2007	7.226%	94	367,923.83		19,500,000.00	367,923.83	-		19,500,000.00
31/12/2007	31/03/2008	31/03/2008	7.265%	91	358,103.96	-	19,500,000.00	358,103.96	-	-	19,500,000.00
31/03/2008	30/06/2008	30/06/2008	7.228%	91	356,280.16	-	19,500,000.00	356,280.16	-	-	19,500,000.00
30/06/2008	30/09/2008	30/09/2008	7.455%	92	371,507.50		19,500,000.00	371,507.50	-		19,500,000.00
30/09/2008	31/12/2008	31/12/2008	7.642%	92	380.826.33		19.500.000.00	380.826.33	-	-	19.500,000.00
31/12/2008	31/03/2009	31/03/2009	5.473%	90	266,808.75		19,500,000.00	266,808.75	-	_	19,500,000.00
31/03/2009	30/06/2009	30/06/2009	4.031%	91	198,694.70	-	19,500,000.00	198,694.70	-		19,500,000.00
30/06/2009	30/09/2009	30/09/2009	3.620%	92	180,396.66	-	19,500,000.00	180,396.66	-	-	19,500,000.00
30/09/2009	31/12/2009	31/12/2009	3.239%	92	161,410.16	-	19,500,000.00	161,410.16	-		19,500,000.00
31/12/2009	31/03/2010	31/03/2010	3.207%	90	156,341.25	-	19,500,000.00	156,341.25	-	-	19,500,000.00
31/03/2010	30/06/2010	30/06/2010	3.135%	91	154,529.37	-	19,500,000.00	154,529.37	-	-	19,500,000.00
30/06/2010	30/09/2010	30/09/2010	3.254%	92	162,157.66	-	19.500.000.00	162,157,66	-	-	19,500,000.00
30/09/2010	31/12/2010	31/12/2010	3.380%	92	168,436.66	-	19,500,000.00	168,436.66	-	-	19,500,000.00
31/12/2010	31/03/2011	31/03/2011	3.513%	90	171,258.75	-	19,500,000.00	171,258.75	-	-	19,500,000.00
31/03/2011	30/06/2011	30/06/2011	3.719%	91	183,315.70	-	19,500,000.00	183,315.70	-	-	19,500,000.00
30/06/2011	30/09/2011	30/09/2011	4.031%	92	200,878.16	-	19,500,000.00	200,878.16	-	-	19,500,000.00
30/09/2011	30/12/2011	30/12/2011	4.044%	91	199,335.50	-	19,500,000.00	199,335.50	-	-	19,500,000.00
30/12/2011	30/03/2012	30/03/2012	3.887%	91	191,596.70	-	19,500,000.00	191,596.70	-	-	19,500,000.00
30/03/2012	29/06/2012	29/06/2012	3,287%	91	162.021.70	-	19.500,000,00	162,021,70	-	-	19.500.000.00
29/06/2012	28/09/2012	28/09/2012	3.152%	91	155,367,33	-	19.500,000,00	155,367.33	-	-	19.500.000.00
28/09/2012	31/12/2012	31/12/2012	2.722%	94	138,595.16	-	19,500,000.00	138,595.16	-	-	19,500,000.00
31/12/2012	28/03/2013	28/03/2013	2.685%	87	126,530.63	-	19,500,000.00	126,530.63	-	-	19,500,000.00
28/03/2013	28/06/2013	28/06/2013	2.713%	92	135,197.83	-	19,500,000.00	135,197.83	-	-	19,500,000.00
28/06/2013	30/09/2013	30/09/2013	2.722%	94	138,595.16	-	19,500,000.00	138,595.16	-	-	19,500,000.00
30/09/2013	31/12/2013	31/12/2013	2.721%	92	135,596.50	-	19,500,000.00	135,596.50	-	-	19,500,000.00

CORDUSIO RMBS SECURITISATION S.r.I. - SERIES 2007 - COLLECTIONS

	Collection Period		Principal Collected on Claims not			Pre-payments on Claims not		
	(both dates	included)	Classified as Defaulted Claims (excluding	Interest Collected on Claims not Classified as Defaulted Claims	Recoveries on Defaulted Claims	Classified as Defaulted Claims	Other	Total Collections
S	tart	End	prepayments)	as belauted Statins		(principal)		
(01/04/2007	31/08/2007	55,797,656.23	85,151,857.16	-	120,644,647.27	1,198,831.68	262,792,992.34
	01/09/2007	30/11/2007	32,069,010.66	54,830,320.26	1,490.00	100,497,777.48	1,579,324.51	188,977,922.91
	01/12/2007	29/02/2008	30,634,419.89	53,060,889.60	1,461.62	121,026,193.81	1,287,469.81	206,010,434.73
	01/03/2008	31/05/2008	30,146,422.96	49,594,281.43	28,602.66	104,069,410.60	1,325,996.15	185,164,713.80
	01/06/2008	31/08/2008	28,956,605.23	50,544,848.96	251,823.09	93,429,771.27	1,036,807.26	174,219,855.81
	01/09/2008	30/11/2008	27,955,305.31	48,465,593.81	129,189.23	92,736,256.91	1,182,640.44	170,468,985.70
	01/12/2008	28/02/2009	30,265,487.79	40,203,844.31	248,715.03	74,992,772.82	572,275.92	146,283,095.87
	01/03/2009	31/05/2009	34,163,048.04	26,400,344.89	96,162.22	64,970,968.87	215,422.99	125,845,947.01
	01/06/2009	31/08/2009	36,409,501.81	21,527,252.89	898,542.10	48,229,299.73	323,575.19	107,388,171.72
	01/09/2009	30/11/2009	35,953,990.94	17,903,166.04	459,825.19	50,785,805.09	191,790.76	105,294,578.02
	01/12/2009 01/03/2010	28/02/2010 31/05/2010	35,980,430.71 36,575,842.89	16,536,618.25 15,686,312.14	581,041.03 829,882.83	38,766,981.98 45,585,974.63	191,284.38 203,380.09	92,056,356.35 98,881,392.58
	01/03/2010	31/08/2010	35,233,695.29	15,466,634.14	785,840.57	45,565,974.63	357,955.16	94,709,294.48
	01/09/2010	30/11/2010	34,031,771.02	15,559,093.49	943,223.23	37,089,089.43	158,700.19	87,781,877.36
	01/12/2010	28/02/2011	33,400,802.34	15,524,529.21	1,982,292.94	44,173,031.32	172,205.68	95,252,861.49
	01/03/2011	31/05/2011	33,024,979.31	15,627,233.98	1,040,594.66	41,938,676.62	188,974.65	91,820,459.22
	01/06/2011	31/08/2011	32,021,302.11	16,359,487.77	643,215.88	26,246,160.02	294,775.70	75,564,941.48
	01/09/2011	30/11/2011	31,432,863.60	16,519,981.72	1,099,845.93	28,320,572.99	181,252.56	77,554,516.80
	01/12/2011	29/02/2012	31,355,383.34	15,436,813.92	843,095.05	20,841,560.73	133,122.52	68,609,975.56
	01/03/2012	31/05/2012	32,032,577.05	13,129,886.48	880,280.41	13,051,659.03	221,629.37	59,316,032.34
	01/06/2012	31/08/2012	31,888,399.17	11,229,548.97	1,596,278.28	11,779,035.53	107,674.13	56,600,936.08
(01/09/2012	30/11/2012	32,053,468.60	9,623,903.99	915,392.82	10,286,988.08	81,919.89	52,961,673.38
(01/12/2012	28/02/2013	32,806,950.64	8,923,333.64	1,268,624.07	9,008,347.21	111,322.96	52,118,578.52
(01/03/2013	31/05/2013	32,658,395.43	8,761,408.68	1,146,970.22	9,808,863.63	83,359.26	52,458,997.22
(01/06/2013	31/08/2013	32,210,319.60	8,451,382.13	1,291,097.55	7,442,645.42	72,406.89	49,467,851.59
(01/09/2013	30/11/2013	32,021,587.34	8,246,669.29	805,748.70	9,155,171.65	77,955.03	50,307,132.01

CORDUSIO RMBS SECURITISATION S.r.l. - SERIES 2007 - Issuer Available Funds

	Euro		Euro
TOTAL ISSUER INTEREST AVAILABLE FUNDS	10,019,164.60	TOTAL ISSUER PRINCIPAL AVAILABLE FUNDS	45,479,546.68
(a) Interest Components related to the Mortgage Loans received by the Issuer	9,113,354.65	(a) All Principal Components related to the Mortgage Loans received by the Issuer	41,176,758.99
(b) Without duplication of (a) above Interest Components invested in Eligible Investments	-	(b) Without duplication of (a) above Principal Components invested in Eligible Investments	-
(c) All net interest amounts on the Accounts received by the Issuer	17,018.37	(c) Any principal Deficiency Ledger Amount calculated at the Calculation Date	4,302,599.86
(d) All amounts received from the Swap Counterparty by the Issuer	888,791.58	(d) Funds Provisioned for Amortisation (up to the First Amortisation Interest Payment Date)	187.83
(e) All amounts from any party to the Transaction Documents received by the Issuer	-	(e) Any proceeds deriving from the sale of Claims under the Transaction Documents (other	
(f) All the Revenue Eligible Investments Amounts received by the Issuer	-	than Defaulted Claims)	-
(g) All other amounts standing to credit of the Collection Account and the Payments Account		 (f) Any amount credited and/or retained on each IPD under items (xviii) and (xix) of the Pre-Enforcement Interest Priority of Payment 	-
(excuding any Principal Available Funds)	-	(g) Any other amount received from the Originator under the Warranty and Indemnity Agreement	-
(h) Cash Reserve Excess available after repayment of the Subordinated Loan	-	(h) On the Calculation Date immediately preceding the Calculation Date after the Final Redemption	
(i) Amount withdrawn from the Cash Reserve if items (i) to (xvi) of the Pre-Enforcement Interest Priority of Payments are not paid	-	Date, any amounts standing to the credit of the Expenses Account	-
(j) On the Calculation Date immediately preceding the date on which the Rated Notes will be redeemed in full, the amount standing to the credit of the Cash Reserve Account at such date	-		

TOTAL ISSUER AVAILABLE FUNDS

51,196,111.42

CORDUSIO RMBS SECURITISATION S.r.l. - SERIES 2007 - Priority of Payments

PRE-ENFOR	CEMENT INTEREST PRIORITY OF PAYMENT	Euro
	TOTAL ISSUER INTEREST AVAILABLE FUNDS	10,019,164.60
First	Taxes due and payable by the Issuer (if Expenses Account is insufficient or if not paid by UCB)	-
Second	Issuer/RoN expenses	
	a) Corporate fees, expenses of Issuer b) Fees, taxes, expenses and costs due for the listing, deposit or ratings of the Notes	242,655.58
	c) Fees, expenses to be paid to the RoN d) Amount necessary to replenish the Expenses Account up to Retention Amount	2,725.22 184.97
Third	Third Party Fees and Expenses:	
	a) Paying Agent and Listing Agent fees and expenses b) Agent Bank and Principal Paying Agent fees and expenses	750.00
	c) Computation Agent fees and expenses d) Servicer fees and expenses	8,750.00 563.971.62
	e) Corporate Servicer fees and expenses f) Stichting Corporate Services Provider fees and expenses	51,877.64
	g) Account Bank fees and expenses	-
	h) Custodian fees and expenses	-
Fourth	Amounts due to the Swap Counterparty	2,753,755.91
Fifth	Instalment Premiums payable to the Originator	6,259.68
Sixth	Interest on Class A Notes Interest on Class A1 Notes	
	Interest on Class A2 Notes Interest on Class A3 Notes	630,888.96 756,900.86
Seventh	Senior Notes PDL reduction to zero	
Eighth	Interest on Class B Notes if Class B Trigger Event has not occurred	81,946.70
Ninth	Class B PDL reduction to zero	-
Tenth	Interest on Class C Notes if Class C Trigger Event has not occurred	65,033.26
Eleventh	Class C PDL to zero	-
Twelfth	Interest on Class D Notes if Class D Trigger Event has not occurred	240,074.00
Thirteenth	Class D PDL to zero	-
Fourteenth	Interest on Class E Notes if Class E Trigger Event has not occurred	135,596.50
Fifteenth	Class E PDL to zero	1,471,988.01
Sixteenth	Reduction of Junior Notes PDL to zero	2,830,611.85
Seventeeth	Cash Reserve Account replenishment till target amount (if any Rated Notes o/s)	175,193.84
Eighteenth	Credit and/or retain the remainder of the Interest Available Funds to the Principal Account if Junior Notes Trigger Event has occurred (if any Rated Notes o/s)	-
Nineteenth	Credit or retain an amount equal to the Principal Available Funds utilized under item (i) of the Pre-Enforcement Principal Priority of Payments	-
Twentieth	Any Swap termination payments	-
Twenty-first	Any amounts due to: a) UCB under the terms of the Transfer Agreement b) the Servicier of any Servicer's Arbitration Advance under the Servicing Agreement	-
Twenty-second	Interest on the Subordinated Loan	-
Twenty-third	Principal on the Subordinated Loan	-
Twenty-fourth	Any amounts due to UCB: a) in connection with a limited recourse loan under the terms of the Letter of Undertaking b) under the terms of the Warranty and Indemnity Agreement	<u>:</u>
Twenty-fifth	Other Issuer Creditor amounts	
Twenty-sixth	Interest on the Junior Notes (other than in (xxviii) below)	
Twenty-seventh	Junior Notes Additional Interest	-
•		

Interest amount available after the payment of interest on the Class E Notes

4,477,793.70

PRE-ENFORCEMENT PRINCIPAL PRIORITY OF PAYMENT

PRE-ENFO	RE-ENFORCEMENT PRINCIPAL PRIORITY OF PAYMENT						
	TOTAL ISSUER PRINCIPAL AVAILABLE FUNDS	45,479,546.68					
First	All amounts under items (i) to (xiv) (excluding items (vii), (ix), (xi) and (xiii)) of the Pre-Enforcement Interest Priority of Payments, to the extent not paid under the Pre-enforcement IPoP	_					
Second	Class A1 Principal: (a) Up to the First Amoritisation Interest Payment Date to credit the Principal Account (b) Thereafter to pay Class A1 Principal						
Third	Class A2 Principal	45,479,349.88					
Fourth	Class A3 Principal	-					
Fifth	To pay interest on Class B Notes should a Class B trigger event occurred and the related payment has not been fully done under iterm (viii) of the IPoP	_					
Sixth	Class B Principal	-					
Seventh	To pay interest on Class C Notes should a Class C trigger event occurred and the related payment has not been fully done under iterm (x) of the IPoP	-					
Eighth	Class C Principal	-					
Nineth	To pay interest on Class D Notes should a Class D trigger event occurred and the related payment has not been fully done under iterm (xii) of the IPoP	-					
Tenth	Class D Principal	-					
Eleventh	To pay interest on Class E Notes should a Class E trigger event occurred and the related payment has not been fully done under iterm (xiv) of the IPoP	-					
Twelfth	Class E Principal	-					
Thirteenth	Principal on the Subordinated Loan to the extent not paid under item (xxiii) of the IPoP	-					
Fourteenth	To pay interest on the Junior Notes should a Junior Notes trigger event and the related payment has not been fully done under iterm (xxvi) of the IPoP						
Fifteenth	Junior Notes Principal until the balance of the Junior Notes is € 30,000.00	-					
Sixteenth	Junior Notes Principal starting from the Final Redemption Date until the balance of the Junior Notes is zero	-					
Seventeenth	Junior Notes Additional Remuneration	-					

CORDUSIO RMBS SECURITISATION S.r.I. - SERIES 2007 - CASH FLOW ALLOCATION

POST-ENFORCEMENT PRIORITY OF PAYMENT

Twenty-fouth Junior Notes Additional Interest

POST-ENFOI	RCEMENT PRIORITY OF PAYMENT	Euro
	TOTAL ISSUER INTEREST AVAILABLE FUNDS	not applicable
First	Taxes due and payable by the Issuer (if Expenses Account is insufficient or if not paid by UCB)	not applicable
Second	Issuer/RoN expenses: a) Corporate fees, expenses of Issuer b) Fees, taxes, expenses and costs due for the listing, deposit or ratings of the Notes c) Fees, expenses to be paid to the RoN	not applicable not applicable not applicable
Third	Third Party Fees and Expenses: a) Paying Agent fees and expenses b) Agent Bank fees and expenses c) Computation Agent fees and expenses d) Services fees and expenses e) Corporate Servicer fees and expenses f) Corporate Servicer fees and expenses g) Account Bank fees and expenses g) Account Bank fees and expenses h) Custodian fees and expenses	not applicable not applicable not applicable not applicable not applicable not applicable not applicable
Fourth	Amount due to the Swap Counterparty	not applicable
Fifth	Instalment Premiums payable to the Originator	not applicable
Sixth	Interest on Class A Notes: Interest on Class A1 Notes Interest on Class A2 Notes Interest on Class A3 Notes	not applicable not applicable not applicable
Seventh	Class A Principal Class A1 Principal Class A2Principal Class A3Principal	not applicable not applicable not applicable
Eighth	Interest on Class B Notes	not applicable
Ninth	Class B Principal	not applicable
Tenth	Interest on Class C Notes	not applicable
Eleventh	Class C Principal	not applicable
Twelfth	Interest on Class D Notes	not applicable
Thirteenth	Class D Principal	not applicable
Fourteenth	Interest on Class E Notes	not applicable
Fifteenth	Class E Principal	not applicable
Sixteenth	Any Swap termination payments	not applicable
Seventeeth	Any amounts due to Unicredit Banca S.p.A. a) in respect of the Originator's Claims under the Transfer Agreement b) in respect of the Servicer's Arbitration Advance under the Servicing Agreement	not applicable not applicable
Eighteenth	Interest on the Subordinated Loan	not applicable
Nineteenth	Principal on the Subordinated Loan	not applicable
Twentieth	Any amounts due to Unicredit Banca S.p.A. a) in connection with a limited recourse loan under the Letter of Undertaking b) under the terms of the Warranty and Indemnity Agreement	not applicable not applicable
Twenty-first	Interest on the Junior Notes	not applicable
Twenty-second	Principal on the Junior Notes until the balance of the Junior Notes is $\mathop{\in} 30,\!000.00$	not applicable
Twenty-third	On the Post -Enforcement Final Redemption Date and thereafter Principal on the Junior Notes until their redemption in full	not applicable

not applicable

CORDUSIO RMBS SECURITISATION S.r.I. - SERIES 2007 - PORTFOLIO PERFORMANCE

PRINCIPAL DEFICIENCY LEDGER

	PDL at start	Amount debited to the PDL	Amount credited to the PDL	PDL at end
Class A Notes	-	-	-	
Class B Notes	-	-	-	-
Class C Notes	-	-	-	-
Class D Notes	-	-	-	-
Class E Notes	-	1,471,988.01	1,471,988.01	-
Class Junior Notes	827,773.85	2,002,838.00	2,830,611.85	-

ARREAR CLAIMS

Description	Number of Loans	Outstanding Amount	% over the Outstanding Portfolio Amount
from 0 to 29 days	300	20,039,853.76	1.14%
from 30 days to 59 days	154	10,693,633.65	0.61%
from 60 days to 89 days	118	8,649,435.88	0.49%
from 90 days to 119 days	78	5,643,565.49	0.32%
from 120 days to 149 days	104	7,685,954.53	0.44%
from 150 days to 179 days	91	6,635,487.22	0.38%
from 180 days to 209 days	70	5,718,802.26	0.33%
from 210 days to 239 days	52	4,181,944.05	0.24%
from 240 days to 269 days	44	3,306,105.39	0.19%
from 270 days to 299 days	50	4,001,312.69	0.23%
from 300 days to 329 days	32	2,314,728.08	0.13%
from 330 days to 359 days	30	2,388,043.80	0.14%
above 360 days	-	-	0.00%
Total	1,123	81,258,866.80	4.64%

Outstanding Amount of Claims in Arrears for more than 90 days (a)	Initial Portfolio Outstanding Amount (b) *	> 90 Day Arrear Claims ratio (c) = (a)/(b)
41.875.943.51	3.908.102.838.12	1.07%

EFAULTED CLAIMS

Cumulative Outstanding Amount of Defaulted Claims (a)	Initial Portfolio Outstanding Amount (b) *	Cumulative Defaulted Claims Ratio (c) = (a)/(b)
134,425,363.74	3,908,102,838.12	3.44%
Junior Notes Trigger Event if (c) >=6.9% NOT OCCURRED		
Class E Notes Trigger Event if (c) >=7% NOT OCCURRED		
Class D Notes Trigger Event if (c) >=8% NOT OCCURRED		
Class C Notes Trigger Event if (c) >=9% NOT OCCURRED		
Class B Notes Trigger Event if (c) >=11% NOT OCCURRED		

RE-PAYMENT

		Annualised Prepayment rate during previous Collection Period
9,155,171.65	1,679,726,967.31	2.19%
Annualised Weighted Average Prepayment Rate since the beginning of the first Collection Period		

CASH RESERVE

Balance at Start of Collection Period	Amounts paid in accordance with the Priority of Payments	Amounts received in accordance with the Priority of Payments	Balance at end of Interest Payment Date
	-	175,193.84	175,193.84
Target Amount 6 252 965 00			

^{*} The information refers to the outstanding balance of the portfolio as of the 31/03/2007

CORDUSIO RMBS SECURITISATION S.r.I. - SERIES 2007 - PORTFOLIO DESCRIPTION

a.	General Information about the Portfolio (a)		At the end of the current Collection Period	At the end of the previous Collection Period
	a.1	Number of Loans:	25,478	25,700
	a.2 Oustanding Portfolio Amount:		1,635,075,376.86	1,679,726,967.31
	a.3 Average Outstanding Potfolio Amount (1):		64,175.97	65,359.03
	a.4 Weighted Average Seasoning (months) (2):		113.8	110.8
	a.5 Weighted Average Current LTV (2):		44.68%	45.30%
	a.6	Weighted Average Remaining Term (months) (2):	159.3	161.7

		At the end of the current Collection Period				At the end of the previous Collection Period			
b.	Outstanding amount	Number of Loans	% on Total Number of Loans Outstanding	Amount Outstanding	% on Total Amount Outstanding	Number of Loans	% on Total Number of Loans Outstanding	Amount Outstanding	% on Total Amount Outstanding
	b.1 from 0 (included) to 10.000 (excluded) Euro	1,413	5.55%	8,744,410.51	0.53%	1,210	4.71%	7,871,215.25	0.47%
	b.2 from 10.000 (included) to 25.000 (excluded) Euro	2,307	9.05%	41,314,647.52	2.53%	2,375	9.24%	41,974,689.37	2.50%
	b.3 from 25.000 (included) to 50.000 (excluded) Euro	5,408	21.23%	207,070,935.46	12.66%	5,344	20.79%	204,088,189.99	12.15%
	b.4 from 50.000 (included) to 75.000 (excluded) Euro	7,321	28.73%	458,340,530.79	28.03%	7,385	28.74%	463,175,792.23	27.57%
	b.5 from 75.000 (included) to 100.000 (excluded) Euro	5,421	21.28%	469,680,294.70	28.73%	5,510	21.44%	478,220,274.48	28.47%
	b.6 from 100.000 (included) to 150.000 (excluded) Euro	3,146	12.35%	364,922,684.41	22.32%	3,374	13.13%	392,005,890.95	23.34%
	b.7 from 150.000 (included) to 200.000 (excluded) Euro	358	1.41%	60,744,218.19	3.72%	385	1.50%	65,150,601.17	3.88%
	b.8 from 200.000 (included) to 300.000 (excluded) Euro	103	0.40%	23,938,734.63	1.46%	116	0.45%	26,919,002.57	1.60%
	b.9 over 300.000 (included) Euro	1	0.00%	318,920.65	0.02%	1	0.00%	321,311.30	0.02%
	b.10 Total	25,478	100.00%	1,635,075,376.86	100.00%	25,700	100.00%	1,679,726,967.31	100.00%

		At the end of the current Collection Period				At the end of the previous Collection Period			
c.	Portfolio Seasoning (3)	Number of Loans	% on Total Number of Loans Outstanding	Amount Outstanding	% on Total Amount Outstanding	Number of Loans	% on Total Number of Loans Outstanding	Amount Outstanding	% on Total Amount Outstanding
	c.1 from 12 (included) to 18 (excluded) months	-	0.00%	-	0.00%	-	0.00%	-	0.00%
	c.2 from 18 (included) to 24 (excluded) months	-	0.00%	-	0.00%	-	0.00%	-	0.00%
	c.3 from 24 (included) to 48 (excluded) months	-	0.00%	-	0.00%	-	0.00%	-	0.00%
L	c.4 from 48 (included) to 72 (excluded) months	-	0.00%	-	0.00%	-	0.00%	-	0.00%
	c.5 from 72 (included) to 96 (excluded) months	11,112	43.61%	574,301,704.70	35.12%	1,637	6.37%	81,736,935.86	4.87%
	c.6 from 96 (included) to 108 (excluded) months	8,261	32.42%	633,220,522.61	38.73%	12,678	49.33%	730,973,251.25	43.52%
	c.7 from 108 (included) to 120 (excluded) months	6,073	23.84%	426,334,051.12	26.07%	6,762	26.31%	546,054,084.27	32.51%
	c.8 from 120 (included) to 150 (excluded) months	32	0.13%	1,219,098.43	0.08%	4,617	17.96%	320,833,843.41	19.10%
L	c.9 from 150 (included) to 180 (excluded) months	-	0.00%	-	0.00%	6	0.02%	128,852.52	0.01%
	c. 10 over 180 (included) months	-	0.00%	-	0.00%	-	0.00%	-	0.00%
	c.11 Total	25,478	100.00%	1,635,075,376.86	100.00%	25,700	99.99%	1,679,726,967.31	100.01%

		At the end of the current Collection Period				At the end of the previous Collection Period			
d.	Current LTV Ratio (4)	Number of Loans	% on Total Number of Loans Outstanding	Amount Outstanding	% on Total Amount Outstanding	Number of Loans	% on Total Number of Loans Outstanding	Amount Outstanding	% on Total Amount Outstanding
	d.1 from 0% (included) to 10% (excluded)	2,249	8.83%	26,468,986.18	1.62%	2,060	8.02%	25,891,797.12	1.54%
	d.2 from 10% (included) to 20% (excluded)	2,414	9.47%	76,038,317.66	4.65%	2,493	9.70%	76,471,329.97	4.55%
	d.3 from 20% (included) to 30% (excluded)	2,883	11.32%	136,821,208.36	8.37%	2,846	11.07%	136,986,823.47	8.16%
	d.4 from 30% (included) to 40% (excluded)	3,450	13.54%	213,267,950.22	13.04%	3,405	13.25%	210,099,795.26	12.51%
	d.5 from 40% (included) to 50% (excluded)	5,420	21.27%	402,271,811.04	24.60%	5,098	19.84%	381,180,690.51	22.69%
	d.6 from 50% (included) to 60% (excluded)	8,916	34.99%	766,297,501.56	46.87%	9,581	37.28%	828,499,387.54	49.32%
	d.7 from 60% (included) to 70% (excluded)	146	0.58%	13,909,601.84	0.85%	217	0.84%	20,597,143.44	1.23%
	d.8 from 70% (included) to 80% (excluded)	0	0.00%	-	0.00%	0	0.00%	-	0.00%
	d.9 Total	25,478	100.00%	1,635,075,376.86	100.00%	25,700	100.00%	1,679,726,967.31	100.00%

_		At the end of the current Collection Period				At the end of the previous Collection Period				
e.	Remaining Term 🙉	Number of Loans	% on Total Number of Loans Outstanding	Amount Outstanding	% on Total Amount Outstanding	Number of Loans	% on Total Number of Loans Outstanding	Amount Outstanding	% on Total Amount Outstanding	
	e.1 from 0 (included) to 12 months (excluded)	181	0.71%	675,318.25	0.04%	189	0.74%	809,040.10	0.05%	
	e.2 from 12 (included) to 24 months (excluded)	1,808	7.10%	18,141,924.83	1.11%	1,512	5.88%	16,627,204.94	0.99%	
	e.3 from 24 (included) to 48 months (excluded)	326	1.28%	6,708,452.31	0.41%	601	2.34%	10,576,895.08	0.63%	
	e.4 from 48 (included) to 72 months (excluded)	500	1.96%	16,496,494.78	1.01%	517	2.01%	17,082,551.84	1.02%	
	e.5 from 72 (included) to 96 months (excluded)	3,840	15.07%	145,650,683.48	8.91%	3,904	15.19%	153,326,284.86	9.13%	
	e.6 from 96 (included) to 120 months (excluded)	379	1.49%	21,903,962.10	1.34%	318	1.24%	17,945,803.08	1.07%	
	e.7 from 120 (included) to 160 months (excluded)	5,507	21.61%	366,658,974.58	22.42%	5,446	21.19%	370,569,742.62	22.06%	
	e.8 from 160 (included) to 200 months (excluded)	12,616	49.52%	1,028,053,929.18	62.88%	12,883	50.13%	1,061,489,297.66	63.19%	
	e.9 over 200 (included) months	321	1.26%	30,785,637.35	1.88%	330	1.28%	31,300,147.13	1.86%	
	e.10 Total	25,478	100.00%	1,635,075,376.86	100.00%	25,700	100.00%	1,679,726,967.31	100.00%	

		At the end of the current Collection Period At the end of the previous Collection Period							
f.	By Region of Originating Branch ₪	Number of Loans	% on Total Number of Loans Outstanding	Amount Outstanding	% on Total Amount Outstanding	Number of Loans	% on Total Number of Loans Outstanding	Amount Outstanding	% on Total Amount Outstanding
	f.1 Abruzzo	355	1.39%	19,355,555.69	1.18%	358	1.39%	19,808,335.10	1.18%
	f.2 Basilicata	33	0.13%	1,207,949.62	0.07%	33	0.13%	1,243,406.77	0.07%
	f.3 Calabria	118	0.46%	4,750,290.92	0.29%	119	0.46%	4,893,777.43	0.29%
	f.4 Campania	1,094	4.29%	58,364,683.90	3.57%	1,106	4.30%	60,396,516.67	3.60%
	f.5 Emilia - Romagna	2,462	9.66%	155,994,995.29	9.54%	2,482	9.66%	160,384,629.33	9.55%
	f.6 Friuli-Venezia Giulia	904	3.55%	47,934,773.29	2.93%	911	3.54%	49,190,453.29	2.93%
	f.7 Lazio	2,972	11.66%	215,317,600.44	13.17%	3,002	11.68%	221,271,143.04	13.17%
	f.8 Liguria	420	1.65%	24,048,107.28	1.47%	424	1.65%	24,807,823.18	1.48%
	f.9 Lombardia	6,362	25.02%	487,542,445.07	29.82%	6,415	24.96%	499,389,501.69	29.73%
	f.10 Marche	526	2.06%	33,665,755.63	2.06%	533	2.07%	34,844,992.06	2.07%
	f.11 Molise	46	0.18%	1,743,378.68	0.11%	48	0.19%	1,877,483.47	0.11%
	f.12 Piemonte	3,652	14.33%	208,495,901.50	12.75%	3,681	14.32%	214,533,640.35	12.77%
	f.13 Puglia	1,056	4.14%	52,498,721.37	3.21%	1,063	4.14%	53,935,998.92	3.21%
	f.14 Sardegna	289	1.13%	15,071,189.42	0.92%	290	1.13%	15,404,820.18	0.92%
	f.15 Sicilia	732	2.87%	34,538,965.38	2.11%	734	2.86%	35,317,965.53	2.10%
	f.16 Toscana	1,321	5.18%	92,497,466.68	5.66%	1,333	5.19%	94,655,390.95	5.64%
	f.17 Trentino - Alto Adige	222	0.87%	13,401,557.31	0.82%	223	0.87%	13,742,369.84	0.82%
	f.18 Umbria	207	0.81%	10,180,076.47	0.62%	211	0.82%	10,577,552.98	0.63%
	f.19 Valle d'Aosta	49	0.19%	2,288,981.87	0.14%	50	0.19%	2,408,104.04	0.14%
	f.20 Veneto	2,658	10.43%	156,176,981.05	9.56%	2,684	10.44%	161,043,062.49	9.59%
	f.21 Total	25,478	100.00%	1,635,075,376.86	100.00%	25,700	99.99%	1,679,726,967.31	100.00%

		At the end of the current Collection Period				At the end of the previous Collection Period				
g.	Payment Frequency	Number of Loans	% on Total Number of Loans Outstanding	Amount Outstanding	% on Total Amount Outstanding	Number of Loans	% on Total Number of Loans Outstanding	Amount Outstanding	% on Total Amount Outstanding	
	g.1 Monthly	25,248	99.10%	1,619,619,504.92	99.05%	25,470	99.11%	1,663,912,626.72	99.06%	
	g.2 Quarterly	230	0.90%	15,455,871.94	0.95%	230	0.89%	15,814,340.59	0.94%	
	g.3 Total	25,478	100.00%	1,635,075,376.86	100.00%	25,700	100.00%	1,679,726,967.31	100.00%	

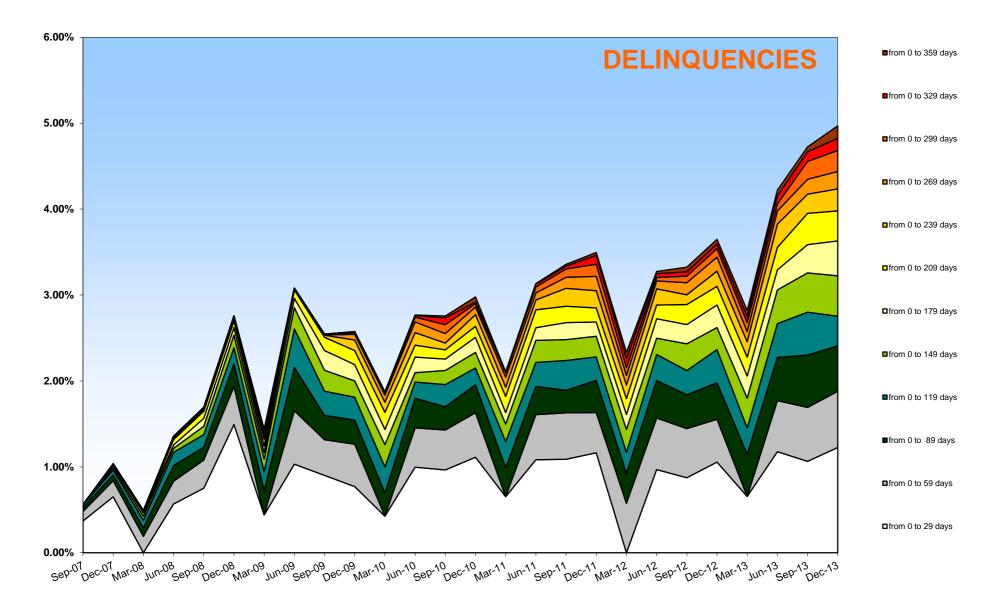
			At the end of the current Collection Period				At the end of the previous Collection Period				
h.	Payn	nent Methodology	Number of Loans	% on Total Number of Loans Outstanding	Amount Outstanding	% on Total Amount Outstanding	Number of Loans	% on Total Number of Loans Outstanding	Amount Outstanding	% on Total Amount Outstanding	
	h.1	Direct Debit	23,317	91.52%	1,497,054,894.56	91.56%	23,607	91.86%	1,543,722,275.10	91.90%	
	h.2	R.I.D.	1,514	5.94%	92,605,681.18	5.66%	1,481	5.76%	92,501,635.24	5.51%	
	h.3	Cash	647	2.54%	45,414,801.12	2.78%	612	2.38%	43,503,056.97	2.59%	
	h.4	Other	-	0.00%	-	0.00%	-	0.00%	-	0.00%	
	h.5	Total	25,478	100.00%	1,635,075,376.86	100.00%	25,700	100.00%	1,679,726,967.31	100.00%	

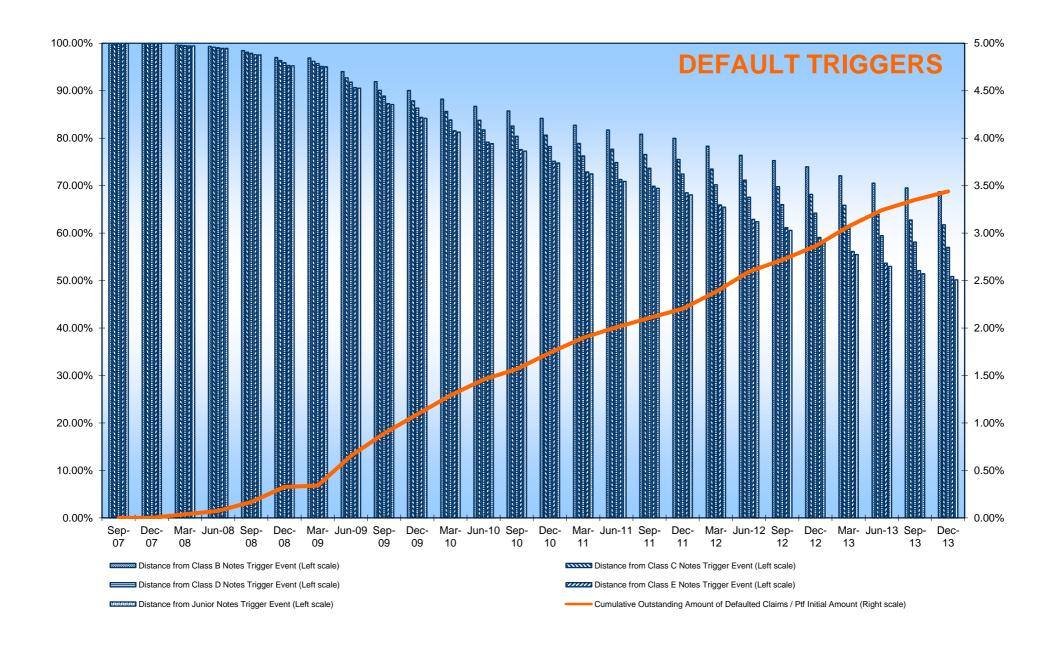
			At the end of the current Collection Period				At the end of the previous Collection Period				
i.	Туре	e of Interest	Number of Loans	% on Total Number of Loans Outstanding	Amount Outstanding	% on Total Amount Outstanding	Number of Loans	% on Total Number of Loans Outstanding	Amount Outstanding	% on Total Amount Outstanding	
	i.1	Fixed	1,627	6.39%	85,773,147.10	5.25%	1,649	6.42%	88,113,682.82	5.25%	
	i.2	Floating	22,315	87.59%	1,457,435,437.19	89.14%	22,506	87.57%	1,497,317,816.67	89.14%	
	i.3	Optional currently Fixed (5)	618	2.43%	36,531,292.51	2.23%	625	2.43%	37,569,882.13	2.24%	
	i.4	Optional currently Floating	918	3.59%	55,335,500.06	3.38%	920	3.58%	56,725,585.69	3.38%	
	i.5	Total	25,478	100.00%	1,635,075,376.86	100.00%	25,700	100.00%	1,679,726,967.31	100.01%	

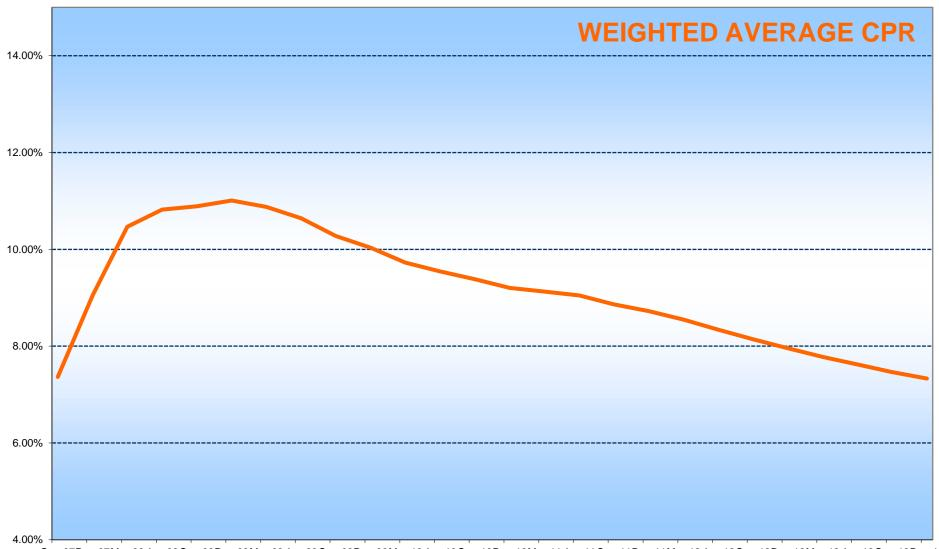
		At the end of the current Collection Period				At the end of the previous Collection Period				
I.	Interest Rate (Fixed and Optional currently Fixed) (6)	Number of Loans	% on Total Number of Loans Outstanding	Amount Outstanding	% on Total Amount Outstanding	Number of Loans	% on Total Number of Loans Outstanding	Amount Outstanding	% on Total Amount Outstanding	
	I.1 0% (included) - 3% (excluded)	258	1.01%	15,096,470.06	0.92%	236	0.92%	13,774,258.13	0.82%	
	I.2 3% (included) - 4% (excluded)	206	0.81%	12,227,616.02	0.75%	220	0.86%	13,476,178.91	0.80%	
	I.3 4% (included) - 5% (excluded)	138	0.54%	8,358,093.30	0.51%	143	0.56%	8,719,284.83	0.52%	
	I.4 5% (included) - 6% (excluded)	1,081	4.24%	54,987,199.43	3.37%	1,103	4.29%	57,033,276.30	3.40%	
	1.5 >=6%	562	2.21%	31,635,060.80	1.93%	572	2.23%	32,680,566.78	1.95%	
	I.6 Total	2,245	8.81%	122,304,439.61	7.48%	2,274	8.86%	125,683,564.95	7.49%	

		At the end of the current Collection Period				At the end of the previous Collection Period				
m. Sp	read (Floating and Optional currently Floating) ®	Number of Loans	% on Total Number of Loans Outstanding	Amount Outstanding	% on Total Amount Outstanding	Number of Loans	% on Total Number of Loans Outstanding	Amount Outstanding	% on Total Amount Outstanding	
m.1	0% (included) - 1% (excluded)	-	0.00%	-	0.00%	-	0.00%	-	0.00%	
m.2	2 1% (included) - 1.25% (excluded)	8,056	31.62%	450,115,177.05	27.53%	8,117	31.58%	464,160,528.68	27.63%	
m.3	3 1.25% (included) - 1.5% (excluded)	9,847	38.65%	671,262,134.09	41.05%	9,932	38.65%	688,605,596.59	41.00%	
m.4	1.5% (included) - 1.75% (excluded)	4,371	17.16%	321,388,747.25	19.66%	4,412	17.17%	329,693,130.96	19.63%	
m.5	5 1.75% (included) - 2% (excluded)	691	2.71%	50,527,998.47	3.09%	696	2.71%	51,790,436.70	3.08%	
m.e	S >=2%	268	1.05%	19,476,880.39	1.19%	269	1.05%	19,793,709.43	1.18%	
m.ī	7 Total	23,233	91.19%	1,512,770,937.25	92.52%	23,426	91.16%	1,554,043,402.36	92.52%	

- (a) The information refers to the mortgages not classified as default as at the end of the collection period
- (b) The information refers to the Region where the branch originating the mortgage loan is located
- (1) Arithmetic average
- (2) Weighted by the outstanding principal amount
- (3) Calculated as the difference between the maturity date and the date representing the end of the collection period
- (4) Calculated as ratio between the outstanding principal amount and the most recent apprisal/evaluation available
- (5) Calculated as difference between the maturity and the servicing report date
- (6) The nature of the optional loan (currently fixed or floating) is monitored as at the end of the collection period







Sep-07Dec-07Mar-08Jun-08Sep-08Dec-08Mar-09Jun-09Sep-09Dec-09Mar-10Jun-10Sep-10Dec-10Mar-11Jun-11Sep-11Dec-11Mar-12Jun-12Sep-12Dec-12Mar-13Jun-13Sep-13Dec-13